### School Facilities Use Study

### Mexico Academy & Central School District

Advisory Committee Meeting October 24, 2016



Castallo and Silky LLC Alan Pole and Bill Silky, Consultants

## **Committee Members**

Jane Backus	Community	gmabks2015@gmail.com				
Sadie Blauvelt	Instructional Support	sblauvel@mexicocsd.org				
Bob Briggs	Administrator	rbriggs@mexicocsd.org				
Lisa <u>Buske</u>	Teacher	lbuske@mexicocsd.org				
Rick Chapman	Administrator	rchapman@mexicocsd.org				
Kelly Cullen	Teacher	kcullen@mexicocsd.org				
Theresa Darling	Community	theresadarling@aol.com				
Heather Donath	Community	heatherdonath1@yahoo.com				
Donna Herrmann	Teacher	dherrman@mexicocsd.org				
Andy MacDonald	Teacher	amacdona@mexicocsd.org				
Charlee Marthia	Community	cmarthia1@gmail.com				
Tammie Nipper	Community	tnippert@aol.com				
Mark Norton	Community	markeemaypoe@yahoo.com				
Jessica Parker	Community	jrg8680@yahoo.com				
Pat Prosser	Community	fprosser@twcny.rr.com				
Peg Scorzelli	Administrator	mscorzel@mexicocsd.org				
Kevin <u>Upcraft</u>	Teacher	kupcraft@mexicocsd.org				
Darleen Vosseller	Instructional Support	vossdar@aol.com				
CONSULTANTS						
Alan Pole	315.692.4615	polead@yahoo.com				
Bill Silky	315.727.0301	wdsilky@aol.com				

## Purpose of the Study

How can we educationally and fiscally reconfigure our grades and/or facilities to provide a sound instructional program now and in the future?



Committee Meeting Schedule (Optional tours precede meetings 2-6)

- October 24, 2016
- December 12, 2016
- January 9, 2017
- February 27, 2017
- April 10, 2017
- June 12, 2017
- July 10, 2017 Board Presentation of final report



# Focus/Location of Each Meeting

Date	Торіс	Location
October 24	General overview of the study process including the committee's role; student enrollment projections	High School Library
December 12	The instructional program; facilities review	Middle School Library
January 9	Begin exploring possible future facility options; staffing implications of options	Palermo Elem Cafeteria
February 27	Continued implications of options; Financial implications of options	New Haven Elem Cafeteria
April 10	Continued implications of options	Mexico Elem Cafeteria
June 12	Review of draft report and tentative recommendations	High School Library
July 10	Presentation of final report to the Board of Education	Board Room

## The School/Community Advisory Committee

- Members represent a broad spectrum of the community
- Superintendent serves as a resource to the committee
- Function is to advise the consultants and communicate with the public



## **Expectations of Committee Members**

- Attend all committee meetings
- Freely express their points of view and be open minded
- Be a key communicator with stakeholder groups
- Be respectful of the committee and the study process



Be a positive contributing member in other related committee activities

# The Consultants

Bring an outside, unbiased perspective
Have no local stake in the outcome
Will conduct the study in a fair manner
Will ensure that the process is open
Will produce meeting notes after each committee meeting

Will be responsible for the final report



# **Recommendations in the Report**

- Will benefit student learning
- Will be sensitive to the unique cultural context of the school district
- Will be independent of special interest groups
- Will be educationally sound
- Will be fiscally responsible and realistic
- Will present a plan for building use for the next five years+.



# Informing the Public

- District newsletters
- Newspaper articles
- District web site



- Notes from advisory committee meetings
- PowerPoint presentations from advisory committee meetings
- Open advisory committee meetings-for observation and limited comment only

# Enrollment History and Projections



### Live Births Are Used to Estimate Kindergarten Enrollment

Table ?? Live Births 2002-2013						
Year	Live Births					
2002	138					
2003	159					
2004	153					
2005	149					
2006	148					
2007	111					
2008	132					
2009	144					
2010	139					
2011	128					
2012	132					
2013	133					



Table ??: Enrollment History and Projections													
Grade	2011-12	2012-13	2013-14	2014-15	2015-16	2016-17	2017-18	2018-19	2019-20	2020-21	2021-22	2022-23	2023-24
Birth	148	111	132	144	139	128	132	133	135	135	135	135	135
РК	103	98	99	102	108	109							
к	142	131	148	147	152	152	152	145	145	146	148	148	148
1	161	150	133	140	149	146	152	152	144	144	146	148	148
2	145	161	155	129	132	141	146	148	149	141	141	142	145
3	147	138	152	148	131	138	130	143	146	146	139	139	140
4	138	152	141	154	157	135	135	134	148	151	151	143	143
5	152	141	150	139	154	156	157	135	134	147	150	151	143
6	168	150	145	158	144	154	157	160	138	136	151	153	154
7	176	169	159	144	163	150	148	161	164	141	140	155	157
8	193	181	164	158	151	169	166	150	164	167	144	142	157
9	154	193	185	163	148	155	150	165	149	163	166	143	141
10	175	159	191	179	172	154	151	153	168	152	166	169	145
11	197	171	152	190	190	166	170	149	152	166	151	164	167
12	184	206	170	164	203	226	204	183	160	163	179	162	177
K-12	2132	2102	2045	2013	2046	2042	2018	1978	1961	1963	1972	1959	1965
К-4	733	732	729	718	721	712	715	722	732	728	725	720	724
5-8	689	641	618	599	612	629	628	606	600	591	585	601	611
9-12													
NOTES: FI	710         729         698         696         713         701         675         650         629         644         662         638         630           NOTES: From 2019-20 to 2023-24 births are the average of the previous five years. Consequently, from to 2019-20 to 2023-24 the early grades are quite speculative.												



### New York State School Districts Enrollment Levels 15-Year Change in Public Enrollment

#### Change in Public Enrollment, 1995-96 to 2010-11

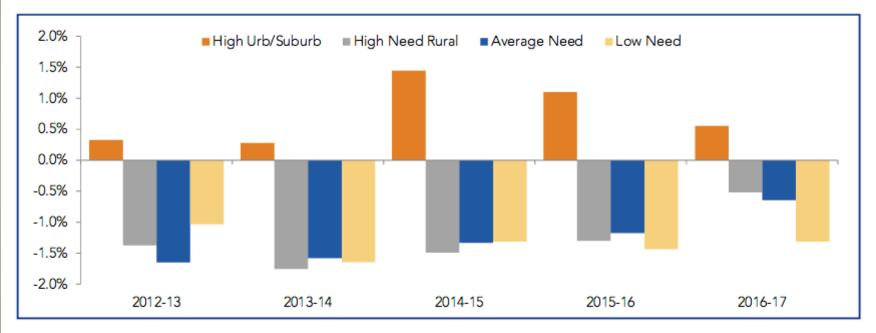
- Increase Greater than 10% (134)
- Increase Less than 10% (65)
- Decrease Less than 10% (105)
- Decrease 10% to 20% (154)
- Decrease Greater than 20% (215)
- Excluded School Districts\* (11)

\*Map does not include data for the fivee Cantral High School Districts, the six school districts with less than eight leachers, or the two Non-Operating School Districts. Source: EEDS Enrollment file produced by the State Education Department

Distant a

# Statewide Enrollment Change 2012-13 to 2016-17 Based on District Level of Need

### Figure 4. Enrollment Changes



SOURCE: NYS ASBO Report 5/9/16

# Some districts have a large and growing number of home-schooled children

Number of Resident Students Home Schooled 2012-13 to 2016-17						
School Year	Number					
2011-12	23					
2012-13	37					
2013-14	59					
2014-15	64					
2015-16	61					

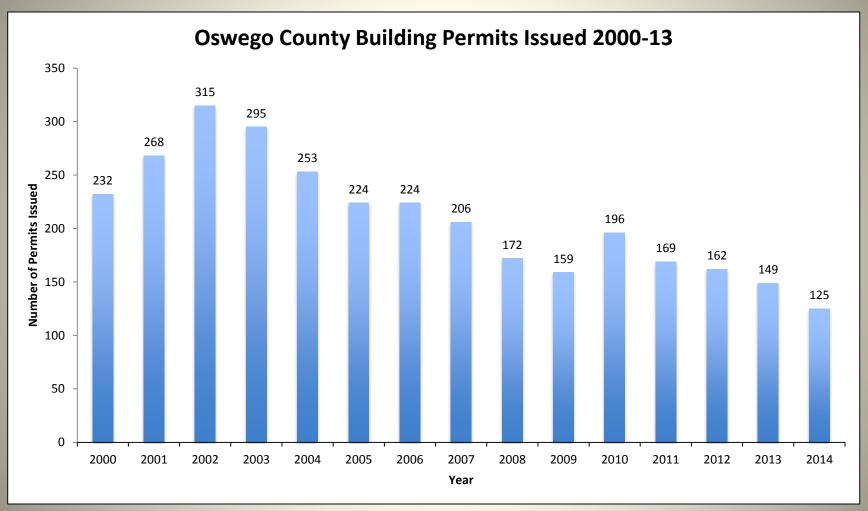


## Resident Students Attending School Elsewhere

Resident Students Attending Elsewhere 2012-13 to 2016-17							
School	2011-12	2012-13	2013-14	2014-15	2015-16		
Community Christian (Oswego)	7	5	10	9	12		
Pulaski Christian Academy				1	5		
СВА				4	5		
Trinity Catholic School	9	9	9	7	8		
St. Rose of Lima	1	1	1	1			
Southwest Christian School	1	1	1				
Dexterville SDA Christian School			1				
Hillside Childrens Center				1	1		
Total	18	16	22	23	31		

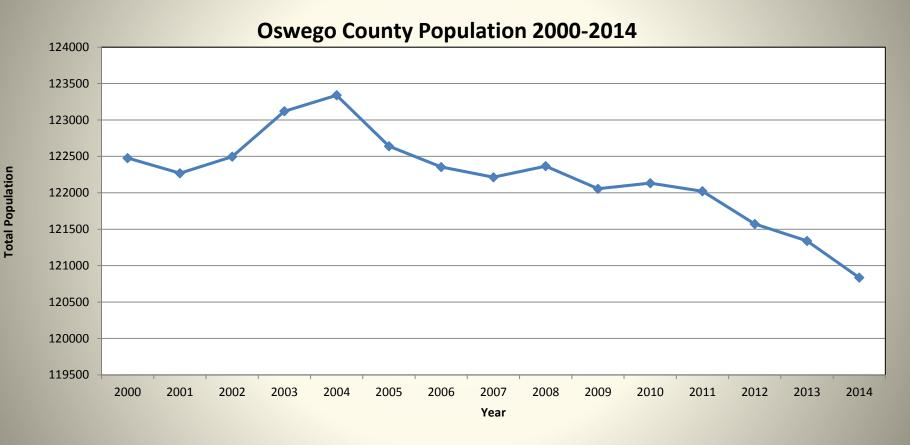


### Building Permits Issued in Oswego County: 2000-14



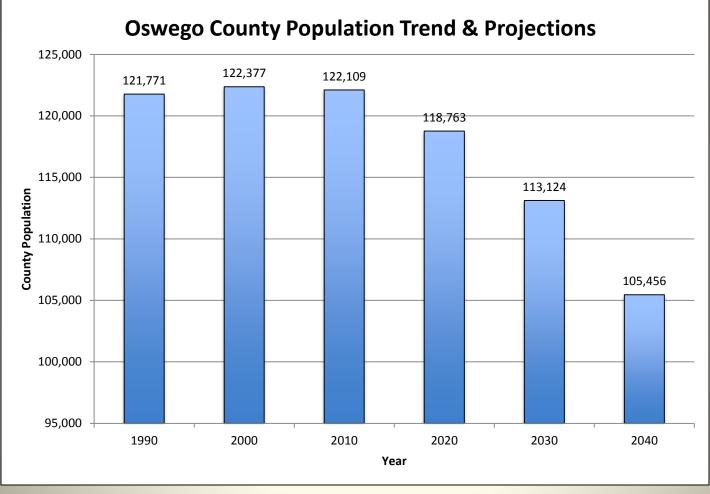
Source: U.S. Census

### **Oswego County Population Trend**



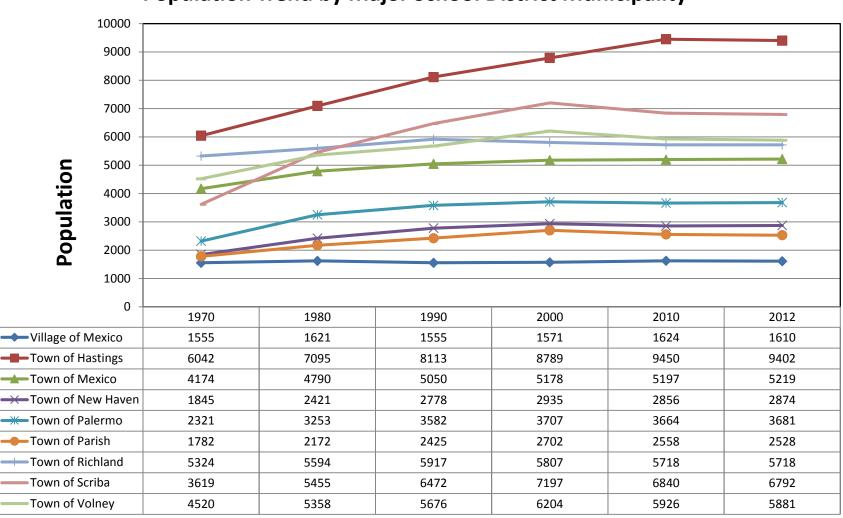
Source: U.S. Census

### **Oswego County Population Projection**



Source: U.S. Census

### Population Trend: Major Municipalities in Mexico School District

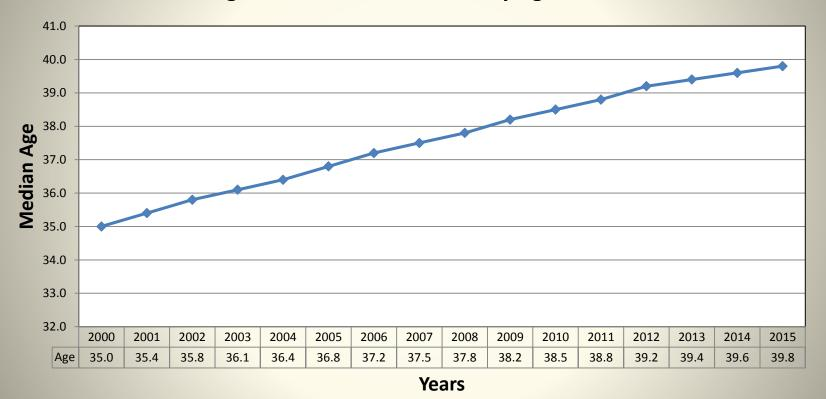


**Population Trend by Major School District Municipality** 

### **Census Years**

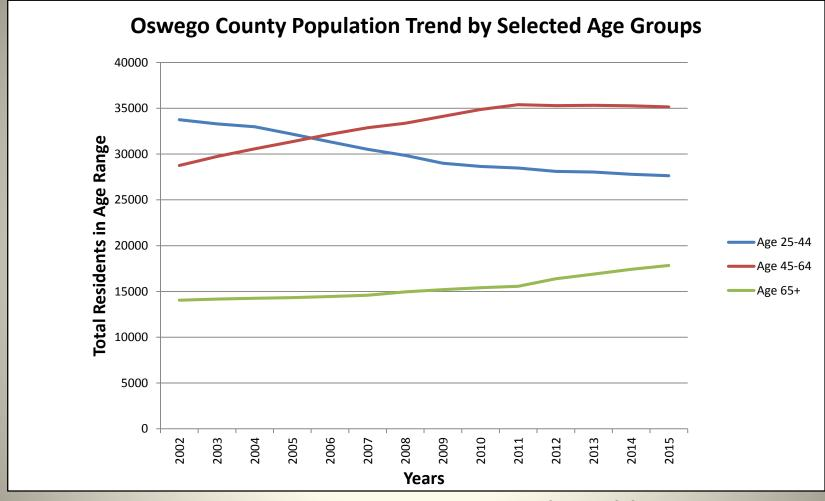
## Median Age of Oswego County Residents

**Oswego Residents-Median County Age: 2000-2015** 



Source: U.S. Census

### Number of County Residents by Age Group: 2000 to 2013



Source: U.S. Census

## **Meeting Take Aways**

•The purpose of the study is to answer the question, "How can we educationally and fiscally reconfigure our grades and/or facilities to provide a sound instructional program now and in the future?"

•The study process will be open to ensure there is not a perception it is being conducted behind closed doors.

•The Advisory Committee was formed to assist the consultants throughout the process, but the final recommendations will be the consultants.

•The district has seen declining enrollments and will likely continue to see enrollments drop slightly.



# Questions????

